

BRADY L-2588-26C UHF RFID LABEL

TDS No. L-2588-26C Effective Date: 26/02/2021

Description: UHF RFID Label for general application is suitable for use outdoor and indoor, large read ranges, and UV exposed environment.

Details:

Material Specifications:

Face Material	B-423 - White Polyester
Adhesive	Permanent adhesive
Finishing	Glossy White
Antenna	Aluminium
IC to antenna construction	Chip bonded to antenna using Anisotropic Conductive Film adhesive
Tag base material	PET

General Specifications:

Applications	UHF RFID Label for general applications such as retail, industry, supply chain and others. The antenna is designed for application on non-metal surfaces.			
Print Technology	Thermal transfer print, including RFID encoding.			
Recommended Ribbon	Brady Series R6000 Halogen Free			
Operating Temperature	-40 °C to 85 °C			
Regulatory/Agency	For information on the Weee-RoHS compliance status for a Brady Product go to one of the following			
Approvals	websites:			
	In Canada: www.bradycanada.ca/weee-rohs			
	In Europe: www.bradyeurope.com/rohs			
	In Japan: www.brady.co.jp/products/labelsuse/rohs			
	All other regions: www.bradyid.com/weee-rohs			

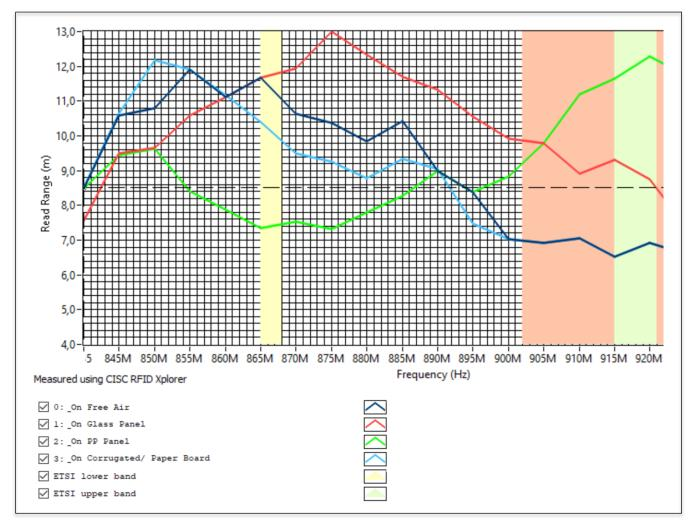
Electronic Specifications:

IC / Chip	NXP UCODE 8
Operating Frequency	860 - 960 MHz (ETSI band)
Supported Standard	EPC Class 1 Gen 2 ISO 18000-6C
EPC Memory	128 bits

Read Range:

Details RFID performance in ETSI lower bandwidth:

PERFORMANCE PROPERTIES	REGULATION	TYPICAL RESULTS
RFID Read range on free air	ETSI	up to 11.0m
RFID Read range on glass panel	ETSI	up to 11.6m
RFID Read range on PP panel	ETSI	up to 7.4m
RFID Read range on corrugated/ paper board	ETSI	up to 9.8m



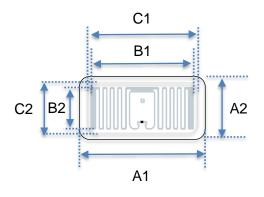
Label Dimensions:

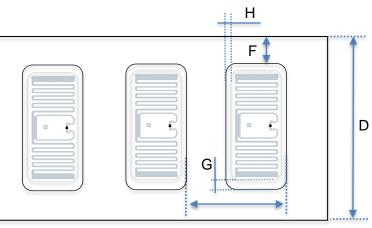
Metric (mm)			
Width	Thickness		
		Total (with chip)	
53.00	26.00	0.24	

Label Mass (including antenna and chip)

Label Mass	(g)
0.190	

Dimensions (mm)





		Length (mm)	Tolerance (mm)
A1	Tag Width	53.00	+/- 0.2
A2	Tag Length	26.00	+/- 0.2
B1	Antenna Width	42.00	+/- 0.5
B2	Antenna Length	16.00	+/- 0.5
C1	Die-Cut Width	45.00	+/- 0.2
C2	Die-Cut Length	18.00	+/- 0.2
D	Web Width	58.00	+/- 0.3
E	Tag to Tag Pitch	28.56	+/- 1.5
F	Web edge to label	2.50	+/- 0.3
G	Die-Cut to side label	4.00	+/- 1.5
Н	Die-Cut to top label	4.00	+/- 1.5

Delivery and Packaging Specifications

RFID labels per roll	500
Rolls in package	1
Winding	RFID labels out
Inspection and delivered tags	100% inspected, 500 good RFID labels per roll
Bad Tags Marked	Yes

Label Performance

Details:

PHYSICAL PROPERTIES	TEST METHODS	AVERAGE RESULTS
Thickness	ASTM D 1000	
	-Total (excluding liner)	0.0094 inch (0.24 mm)
Adhesion to:	ASTM D 1000	
-Glass	20 minute dwell	48 N/100mm (44 oz/inch)
	24 hour dwell	49 N/100mm (45 oz/inch)
-Polypropylene	20 minute dwell	38 N/100mm (35 oz/inch)
	24 hour dwell	35 N/100mm (32 oz/inch)

Performance properties tested on samples printed with the Brady Series R6000 Halogen Free ribbons. Printed samples were laminated to glass plate and allowed to dwell 24 hours before exposure to the indicated environments.

PERFORMANCE PROPERTIES		ENVIRONMENTAL RESISTANCE		
PERFORMANCE PROPERTIES	TEST METHODS	EFFECT TO LABEL ADHESION	EFFECT TO PRINT IMAGE	EFFECT TO CHIP
High Service Temperature	30 days at temperatures 85°C, 100°C, and 120°C	No visible effect	No visible effect	Readable
Low Service Temperature	30 days at temperatures -40°C and -80°C	No visible effect	No visible effect	Readable
Short Term High Service Temperature	5 minutes at 180°C	No visible effect	No visible effect	Readable
Humidity Resistance	30 days at 37°C, 95% relative humidity	No visible effect	No visible effect	Readable
UV Light Resistance	30 days in Xenon Test Chamber	No visible effect	No visible effect	Readable
Weatherability	ASTM G155, Cycle 1 30 days in QUV accelerated weathering tester	No visible effect	No visible effect	Readable
Abrasion Resistance	Taber Abraser, CS10 grinding wheels, 250 g/arm (Fed. Std. 191A, Method 5306), 150 cycles	No visible effect	Print still legible after 150 cycles	No effect to chip. Chip still readable after 150 cycles

PERFORMANCE PROPERTIES

CHEMICAL RESISTANCE

Samples were printed with the Brady Series R6000 Halogen Free. Samples were laminated to glass panels and allowed to dwell 24 hours prior to testing. Testing was conducted at room temperature and consisted of 30 minutes immersions in the specified test fluid. After immersion, the samples were removed from the test fluid and the printed image rubbed 10 times with a cotton swab saturated with the test fluid. The rating scale below shows the effect to the quality of the print for each sample.

CHEMICAL REAGENT	EFFECT TO PRINT/TOPCOAT WITHOUT RUB	EFFECT TO PRINT/TOPCOAT WITH RUB	EFFECT TO ADHESIVE	EFFECT TO CHIP
Ethanol	1	1	1	Readable
Toluene	1	5	1	Readable
Isopropyl Alcohol	1	1	1	Readable
DOT 4 Brake Fluid	1	3	1	Readable
Skydrol® 500B-4	1	2	1	Readable
Hydrochloric Acid 37%	1	1	1	Readable
Sodium Hydroxide 10%	1	1	1	Readable

Rating Scale:

1= no visible effect

2= slight smear or print removal, detectable but minimal smear

3= moderate smear or print removal (print still legible)

4= severe smear or print removal (print illegible or just barely legible)

5= complete print and/or topcoat removal

NP= print removed prior to rub

Shelf Life:

Shelf life is two years from the date of receipt for this product as long as this product is stored in its original packaging in an environment below 80° F (27° C) and 60% RH. It remains the responsibility of the user to assess the risk of using this product. We encourage customers to develop testing protocols that will qualify a product's fitness for use in their actual application.

References:

Skydrol® is a registered trademark of the Monsanto Company ASTM: American Society for Testing and Materials (U.S.A.) All S.I. Units (metric) are mathematically derived from the U.S. Conventional Units

Note: All values shown are averages and should not be used for specification purposes.

Test data and test results contained in this document are for general information only and shall not be relied upon by Brady customers for designs and specifications, or be relied on as meeting specified performance criteria. Customers desiring to develop specifications or performance criteria for specific product applications should contact Brady for further information.

Product compliance information is based upon information provided by suppliers of the raw materials used by Brady to manufacture this product or based on results of testing using recognized analytical methods performed by a third party, independent laboratory. As such, Brady makes no independent representations or warranties, express or implied, and assumes no liability in connection with the use of this information.

WARRANTY

Brady products are sold with the understanding that the buyers will test them in actual use and determine for themselves their adaptability to their intended uses. Brady warrants to the buyers that its products are free from defects in material and workmanship, but limits its obligation under this warranty to replacement of the product shown to Brady's satisfaction to have been defective at the time Brady sold it. This warranty does not extend to any persons obtaining the product from the buyers. This warranty is in lieu of any other warranty, express or implied, including, but not limited to, any implied warranty of merchantability or fitness for a particular purpose, and of any other obligations or liability on Brady's part. Under no circumstances will Brady be liable for any loss, damage, expense, or consequential damages of any kind arising in connection with the use, or inability to use, Brady's products.

Copyright 2021 Brady Worldwide, Inc. | All Rights Reserved

Material may not be reproduced or distributed in any form without written permission.

Brady EMEA | Lindestraat 20 | 9240 Zele | Belgium | Tel: +32 (0) 52 45 78 11 | Fax: +32 (0) 52 45 78 12